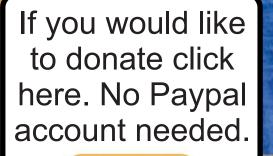
# SCROLLSAWWORKSHOP.BLOGSPOT.COM

# Digital Patterns Designed by Steve Good



Hundreds of free Patterns Stencil Printer Jigsaw Puzzle Templates DVD's Key Chain Pattern Printer Video Tutorials Reviews Community Forum and more.



Pav Pal



Note to commercial print employees: I give my permission to print as many of this pattern book as your customer requires.

steve@stevedgood.com

VISA

Copyright Steve Good 2019

## **General Pattern Information**

You may use this pattern to make as many of the project as you like. You are free to use any technique including mass production to build the project. The pattern may be copied and given to others provided the entire book is kept intact. You may not sell the pattern or include it in another commercial package of any type.

Steve Good retains the right to the pattern. If you have any questions about the use of this pattern please contact me at steve@stevedgood.com

When printing this pattern it is important to print it full size. When you bring up the print dialog box look in the "Page Sizing & Handling" section. Make sure the "Actual Size" is selected before you hit print.

You also only need to print the page/s you need. After the print dialog opens look for the "Pages to Print" section. You can print the current page or a range of pages. This will help save ink by not printing the title/instruction pages.

### **Printing Instructions**



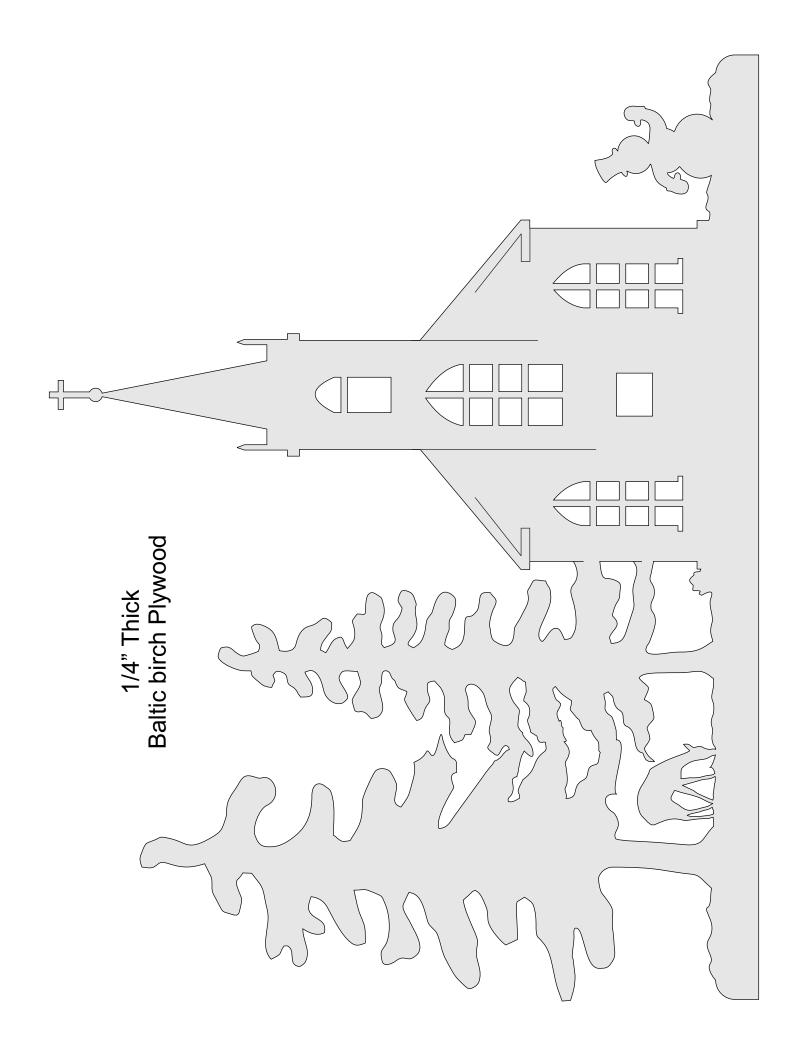
Actual size Shrink oversized pages	S <u>i</u> ze	Poster	Multiple	Booklet	
Shrink oversized pages         Custom Scale:       100         Choose paper source by PDF page size         Pages to Print         Image: Image in the state of	🔿 Fit				
Custom Scale: 100 % Choose paper source by PDF page size All Current page	Actual size	◀			
Choose paper source by PDF page size <ul> <li>All</li> <li>Current page</li> </ul>	) Shrink oversized	-			
<ul> <li>● All</li> <li>● Current page</li> </ul>	Custom Scale:	100 %			
© Current page	Choose paper s	ource by PDF page si		Print	
				-	
Dages 11 - 24					
O Pages  1-54			Pages	1 - 34	

#### Winter Church Scene



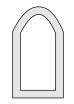


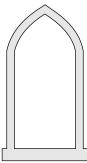


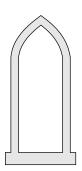


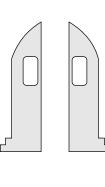
1/8" Thick Baltic birch Plywood



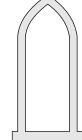


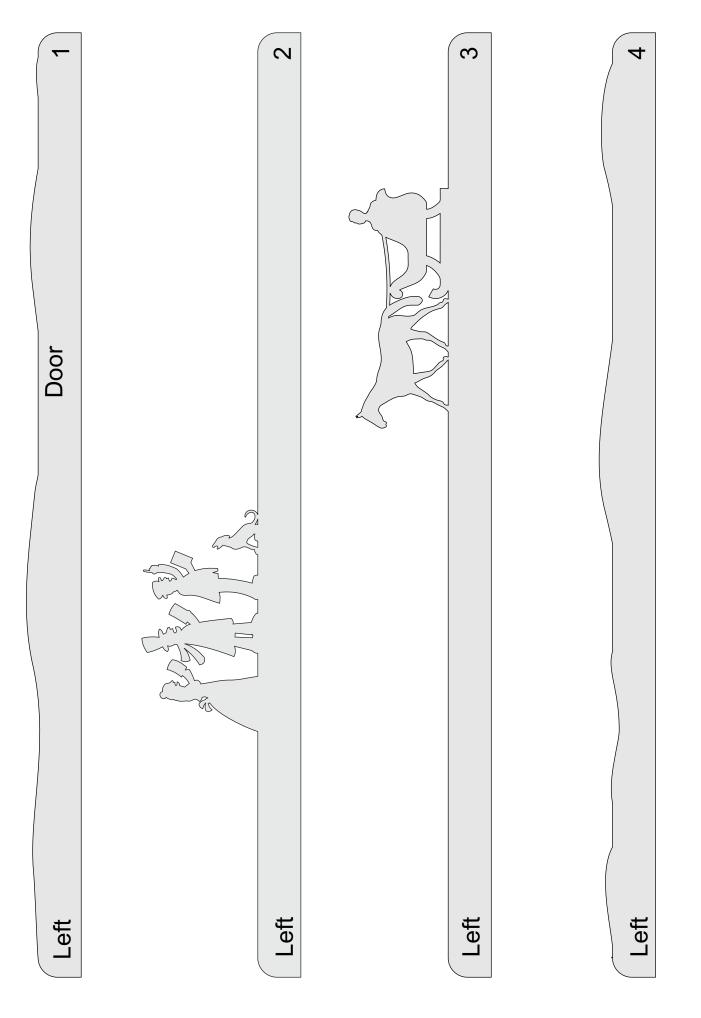




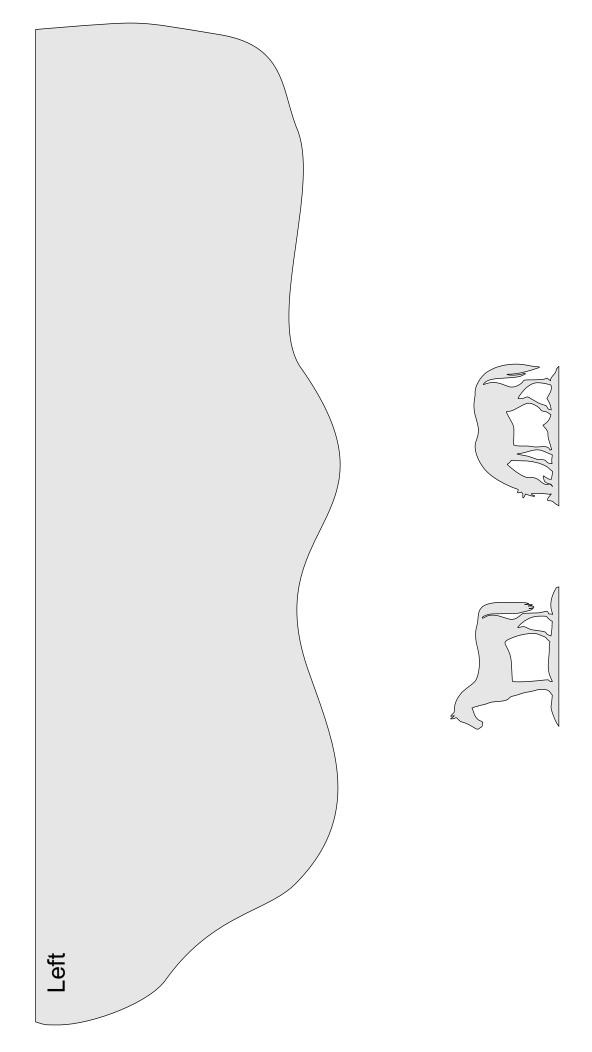


L





1/4" Thick Baltic birch Plywood



1/4" Thick Baltic birch Plywood