SCROLLSAW WORKSH

Digital Patterns Designed by Steve Good







Hundreds of free Patterns Stencil Printer **Jigsaw Puzzle Templates** Key Chain Pattern Printer Video Tutorials Reviews Community Forum and more.

If you would like to donate click here. No Paypal account needed.







Note to commercial print employees: I give my permission to print as many of this pattern book as your customer requires.



You may use this pattern to make as many of the project as you like. You are free to use any technique including mass production to build the project. The pattern may be copied and given to others provided the entire book is kept intact. You may not sell the pattern or include it in another commercial package of any type.

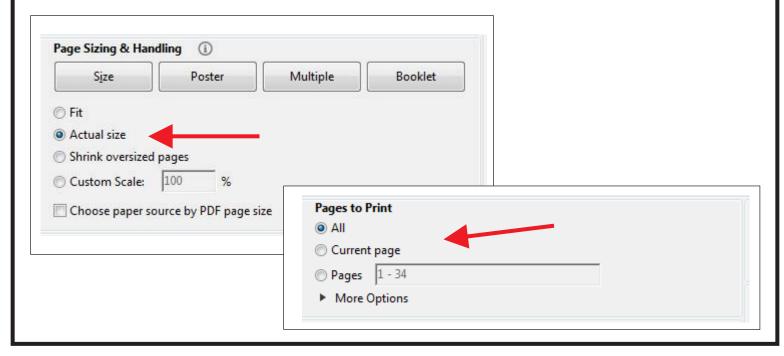
Steve Good retains the right to the pattern. If you have any questions about the use of this pattern please contact me at steve@stevedgood.com

When printing this pattern it is important to print it full size. When you bring up the print dialog box look in the "Page Sizing & Handling" section. Make sure the "Actual Size" is selected before you hit print.


You also only need to print the page/s you need. After the print dialog opens look for the "Pages to Print" section. You can print the current page or a range of pages. This will help save ink by not printing the title/instruction pages.

Printing Instructions






The Hook Game



Video Link https://youtu.be/2LPxlqlUa0U



When you size the length of the string the tip of the hook should be centered in the ring. Tie the knot and apply a little super glue to the knot.



String tied to eyelet screw.



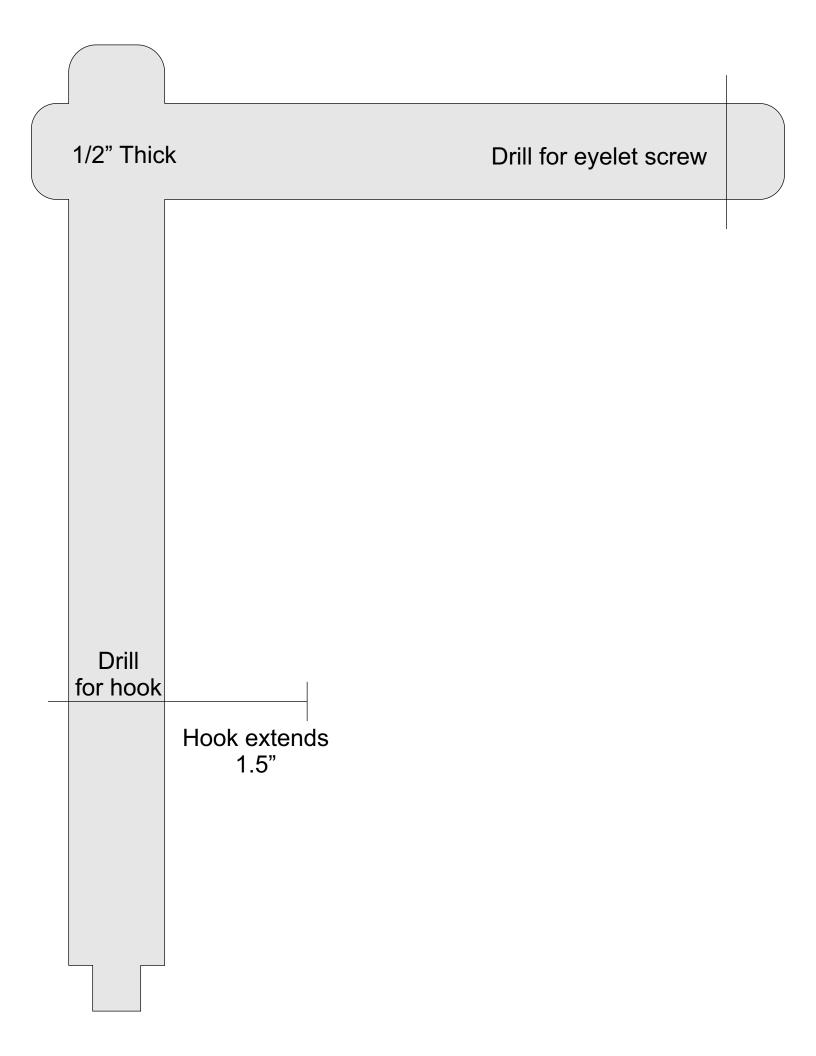
The ring is a key ring. They can be found on Amazon at this link.

https://amzn.to/2T8iTB2

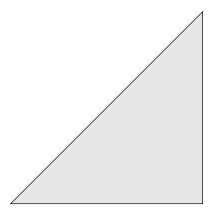


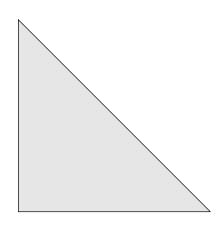
2.5" Screw Hooks can be found in most hardware stores. Here is an Amazon link.

https://amzn.to/2SZTcmr



1/4" Thick





1/2" Thick

1/2" Thick Base