




Digital Patterns

Designed by Steve Good

www.scrollsawworkshop.blogspot.com

Home of Scroll Saw Pattern Printer




Pocket Watch and Holder

Requires a 1 7/16" mini clock insert. Woodcraft Part #125116



Requires a Pocket watch pull and chain. Woodcraft Part #145955

http://www.woodcraft.com





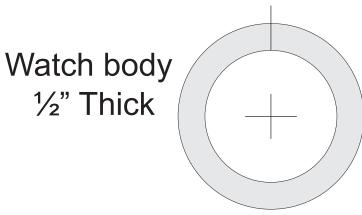


You want to sand the watch body to give it a nice rounded back.

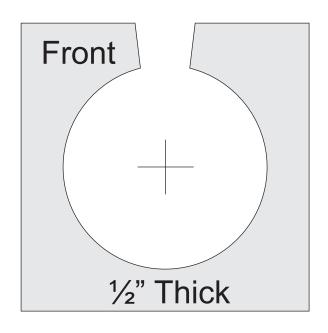
After you cut and assemble the watch holder bevel the bottom 10 -15 degrees and mount it to the base.



Drill Hole for watch pull.



Use a 1 3/8" Forstner bit for the clock insert.
Only drill 1/4" deep.



Back 1/4" Thick

Use a 2 1/8" Forstner bit for the holder. Drill all the way through.

