SCROLLSAWWORKSHOP.BLOGSPOT.COM


Digital Patterns Designed by Steve Good




Hundreds of free Patterns Stencil Printer Jigsaw Puzzle Templates DVD's Key Chain Pattern Printer Video Tutorials Reviews Community Forum and more.



Note to commercial print employees: I give my permission to print as many of this pattern book as your customer requires. steve@stevedgood.com Copyright Steve Good 2015




Don't get sticky fingers when you use spray adhesive on your patterns. User the Spray Paddle and keep you fingers clean.





I normally use a pull out tray for applying spray adhesive. If you don't have one then the Spray Paddle is for you.

Apply the pattern to a 1/4" thick piece of Baltic Birch Ply.





Drill and handle hole for hanging out of the way when not inuse.



1/4" Thick

