




## Digital Patterns

Designed by Steve Good

www.scrollsawworkshop.blogspot.com

Home of Scroll Saw Pattern Printer

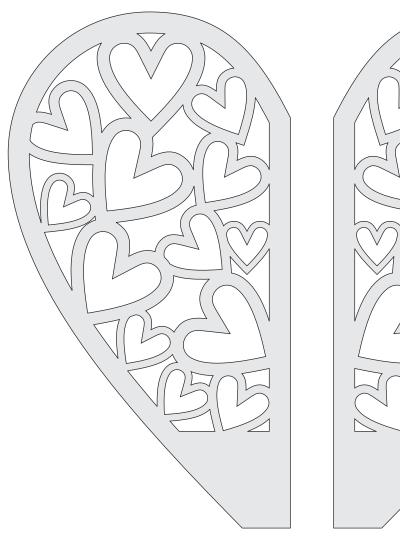



## **Heart Candle Center Piece**




Study this picture for assembly details.


## ½" Thick

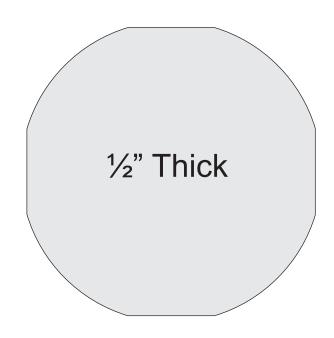




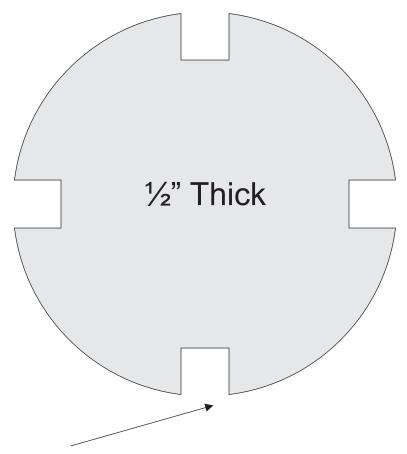
## ½" Thick







If you uses a different thickness wood adjust the size of the slots to fit.



Cut the slots for a snug fit with the side pieces.