




## Digital Patterns

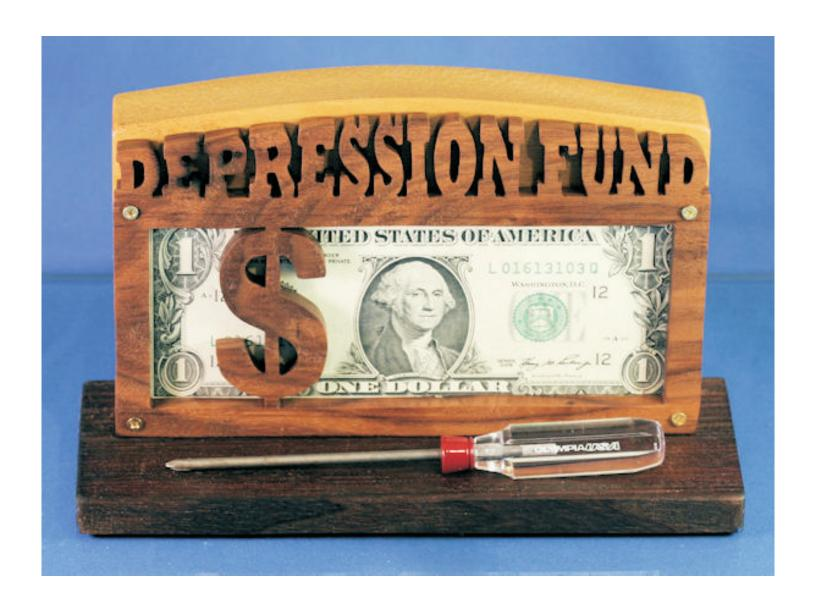
Designed by Steve Good

www.scrollsawworkshop.blogspot.com

Home of Scroll Saw Pattern Printer



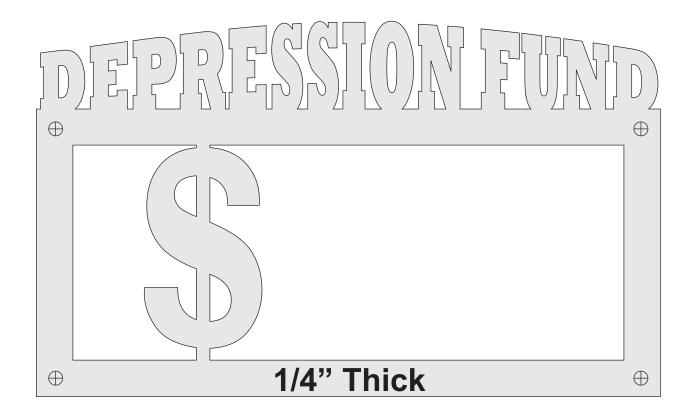
## **Depression Fund**



## 3/4" Thick

Use temporary spray adhesive to tack the bill to the back.

Make sure it lines up with the frame.



Per drill and counter sink the holes for the screws. Use small brass hinge screws to hold the frame to the back.

## Place a small screw driver on the base for emergency access to the money.

Base ½" Thick 7 ½" x 2 1/2"